Acting President's Report

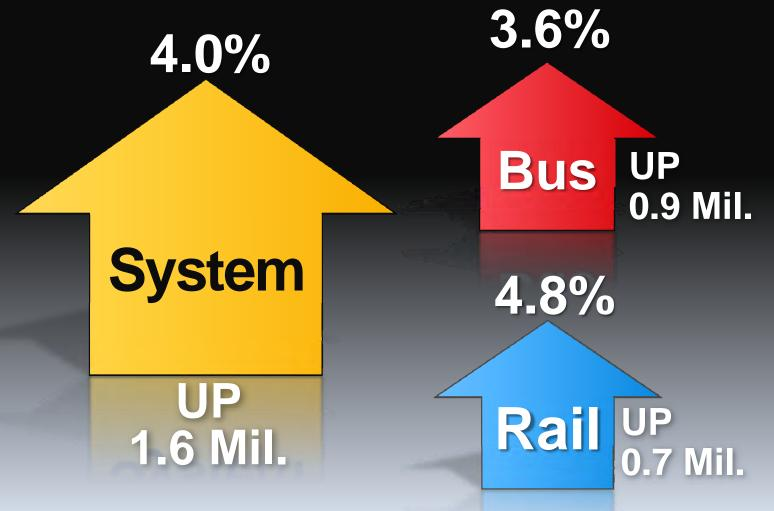
February 18, 2009





January Ridership

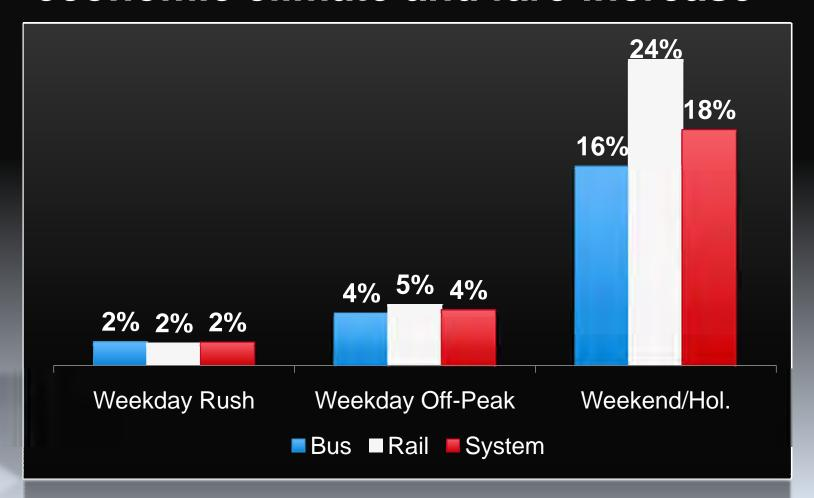
Year Begins with Increased Ridership





January Ridership by Time

Growth in the Rush is Positive, given economic climate and fare increase



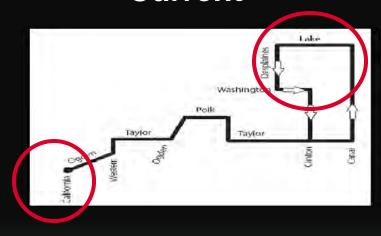


January Ridership Bus Routes

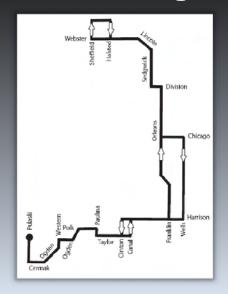
Bus Routes With Largest Weekday Increases				
Route		Increase		
8	Halsted	2,231	11%	
36	Broadway	2,001	14%	
52	Kedzie/California	1,578	14%	
151	Sheridan	1,471	8%	
38	Ogden/Taylor	1,355	94%	
79	79th	1,352	4%	
7	Harrison	1,239	20%	
76	Diversey	1,169	12%	
21	Cermak	1,060	15%	
20/X20	Madison	986	4%	

#38 Ogden/Taylor Board Changes

Current



Previous #37 Sedgwick/Ogden*



- Modification: The #37 Sedgwick/Ogden was split into two routes
 - #37 Sedgwick
 - #38 Ogden/Taylor
- #38 Ogden/Taylor operated from west Loop to Pulaski Pink Line Station
- In June '08, route was modified to operate from west Loop to Mt. Sinai. Midday service added
- Ridership increased by 92% to 3,000/day (2006-2008)

January Ridership on Rail

Change in Avg. Weekday Ridership			
Red	5,929	3%	
Purple	713	8%	
Yellow	162	8%	
Blue	6,182	6%	
Pink	467	4%	
Green	(1,315)	-4%	
Orange	(909)	-4%	
Brown	5,048	13%	



Acting President's Report

February 18, 2009

