




FEBRUARY REVENUES: VARIANCE TO BUDGET

Farebox Passes **Farebox Total** Half Fare Subsidy **Non-Farebox Revenue Total** Average Fare **Free Rides**




Free Rides in line with February 2011



YEAR TO DATE REVENUES: VARIANCE TO BUDGET

Farebox Passes **Farebox Total** Half Fare Subsidy **Non-Farebox Revenue Total** Average Fare **Free Rides**

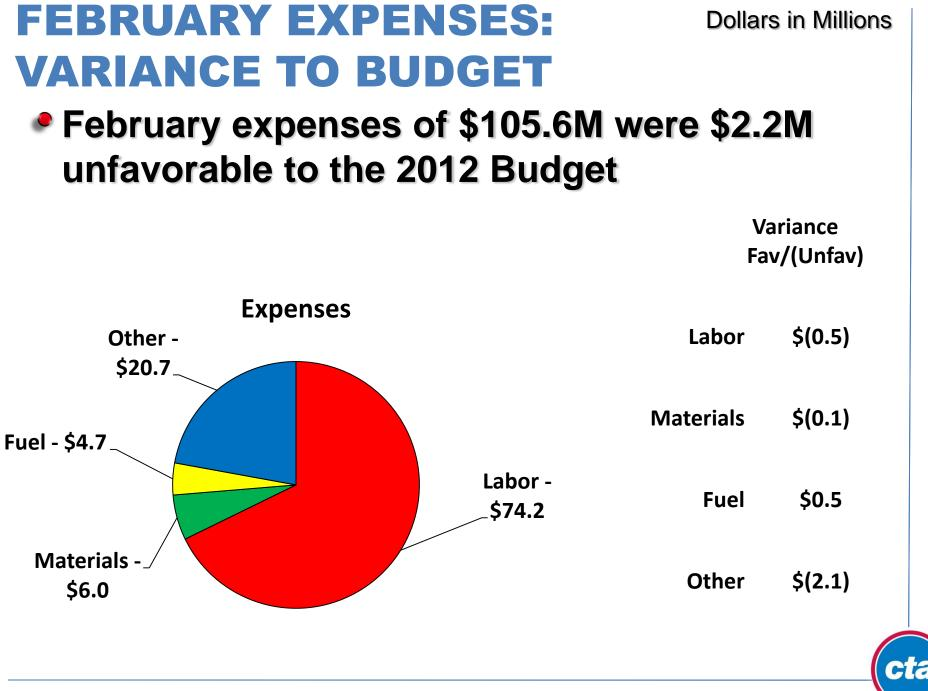


Free Rides is 0.8 M less than YTD February 2011









YEAR TO DATE EXPENSES: VARIANCE TO BUDGET

Dollars in Millions

Year to Date expenses of \$212.8M was in line with the 2012 Budget

